

BOMAN . TI DUADBA

MAN + LI UUAUNA

GDMAN · L

5

FULL CATALO

100

FLEXIBLE THERMOPLASTIC HOSES AND FITTINGS FOR HVACR

the preferred flexible choice for all pressure switches, manometers and oil line connections

www.gomax.com

the market leading brand of thermoplastic hose and fittings designed specifically for Air Conditioning and Refrigeration systems



INDEX

Visual index	pag. 4
The Company	pag. 6
C QUADRA	pag. 8
Full traceability	pag. 10
Permeability	pag. 12
Custom made hose assembly	pag. 14
OEM's kit	pag. 16
QUADRA system	pag. 18
Quality system	pag. 20

QUADRA DN2

Applications	pag. 22
Technical data	pag. 24
QUADRA DN2 fittings	pag. 25
Accessories for QUADRA DN2 hoses	pag. 27
QUADRA DN2 assembled capillary hoses	pag. 28

QUADRA DN4

Applications	pag. 34
Technical data	pag. 36
QUADRA DN4 fittings	pag. 37
Accessories for QUADRA DN4 hoses	pag. 39
QUADRA DN4 assembled capillary hoses	pag. 40
QUADRA reusable fittings	pag. 45

INDEX

OUADRA DNG

Applications	pag. 46
Technical data	pag. 48
QUADRA DN6 fittings	pag. 49
Accessories for QUADRA DN6 hoses	pag. 50
QUADRA DN6 assembled capillary hoses	pag. 51

OUADRA PACKAGES

QUADRA Packages	 pag. 53
QUADRA Display	 pag. 54
QUADRA Case	pag. 55

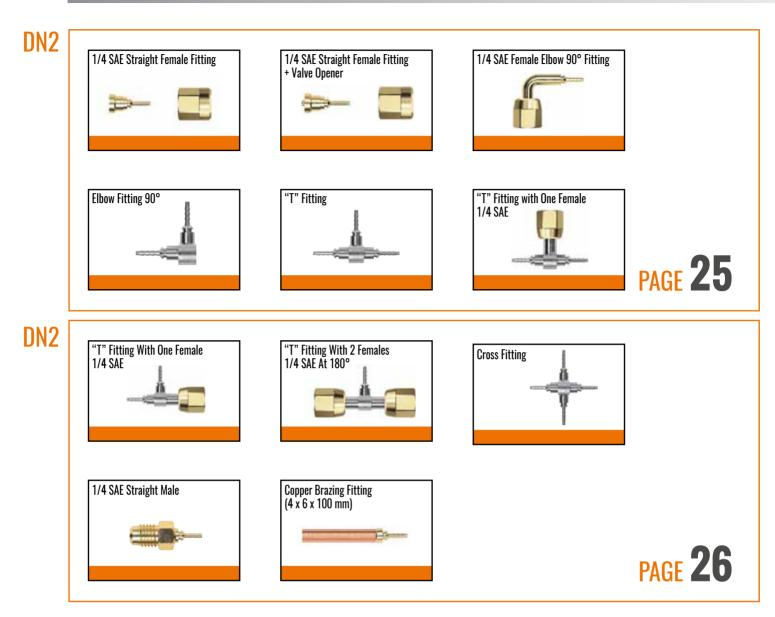
OUADRA ACCESSORIES

QUADRA Electric Plier	pag. 56
Accessories for QUADRA hoses	pag. 58
THERMOPLASTIC HOSE INSTALLATION FACTORS	pag. 60
GENERAL TERMS OF SALE	pag. 62

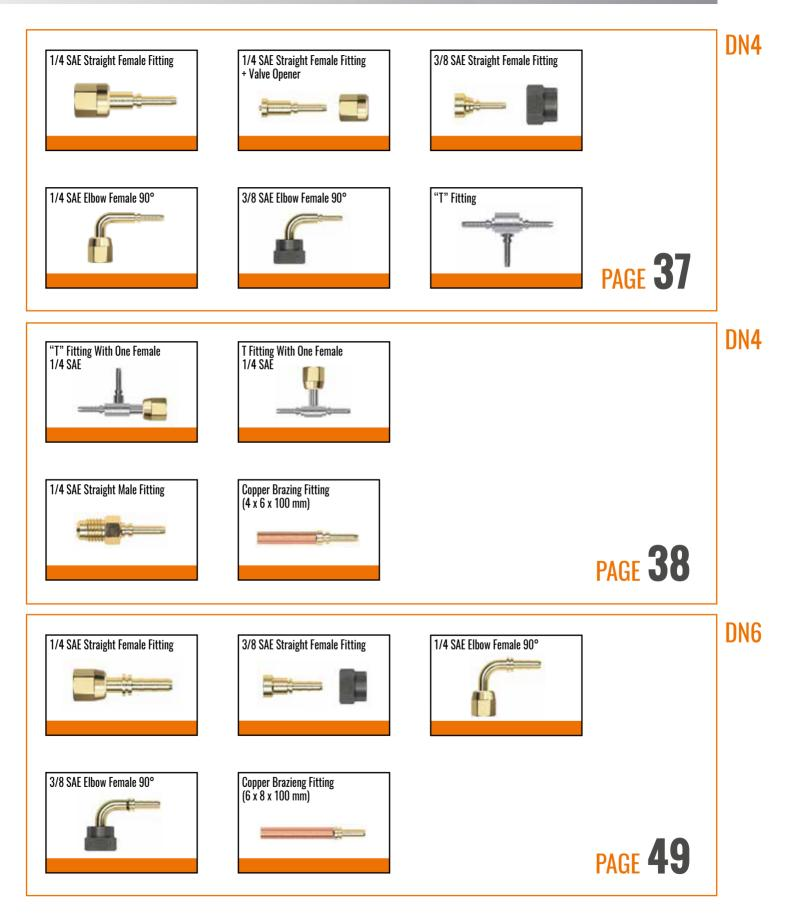
Check latest technical updates on our website www.gomax.com

Extra care is taken in the preparation of this catalogue, but Transfer Oil S.p.A. is not responsible for any inadvertent typographical errors or omissions. Information subject to change without notice. The information in this catalogue is only accurate as of the date of publication. Transfer Oil S.p.A. assume no liability on mistakes nor errors appearing in catalogues, releases or other documents. Transfer Oil reserve the right to change his products without any previous notice. These changes might be made on purchased products provided. Transfer Oil, the TO logo and Gomax logo are registered trademarks. No use is allowed without Transfer Oil written approval.

VISUAL INDEX



VISUAL INDEX



GOMAX® a brand of Transfer Oil

Part of Transfer Oil since 2002, the Gomax brand includes thermoplastic hoses, fittings and accessories for the HVACR market

Gomax flexible hoses are designed to replace rigid copper tubes in industrial refrigeration and air conditioning units leading to many benefits such as noise reduction and quick assembling (*no welding or brazing operations*). Gomax line firmly relies on Transfer Oil expertise in hose design and manufacturing.

Since its beginning in 1979, Transfer Oil produced reinforced thermoplastic hoses that quickly became the choice of the most significant distributors as well as renowned OEMs.

With applications ranging from hydraulic systems, gas and fluid handling, up to refrigeration and air conditioning, Transfer Oil hose products are used in several different industries. Being able to assemble and proof test Ultra High-Pressure products up to 3.800 bar / 55.000 psi, Transfer Oil is the only independent hose manufacturer able to offer products covering virtually every pressure range that a thermoplastic hose

G O M A X [®] a brand of TRANSFER OIL can reach with the technology known today.

Transfer Oil products are manufactured in state-ofthe-art facilities where health and safety, environment and quality are taken to the highest level (ISO 9001:2015 | ISO 14001:2015 | ISO 45001:2018).









The market leading brand of thermoplastic hose and fittings designed specifically for Air Conditioning and Refrigeration systems. The preferred flexible choice for all pressure switch, manometer and oil line connections.



A REPORT OF A R

OT T FITTING NO G





FULL TRACEABILITY



MAX - TI QUADRA

10

AL PARTS

CAF050

61/100

CHNO A53839

114+ 0.50M

Q40 F

QI

GRANTED TRACEABILITY

In every industry, the importance of a full traceability is growing every day, and it is furthermore a prerequisite of ISO 9001 world recognized quality standard.

GOMAX hoses, fittings and assemblies from their early days offer a state of the art traceability system, based on the batch number and barcode that is printed on the hose, and on every label that follows the fitting boxes and assemblies bags.

RELIABILITY

Although this system has proven its reliability in more than 20 years of successful and certified service, we decided to introduce this year a remarkable improvement adding a traceability number permanently marked on every individual fitting and component.

In fact, although the batch number we print today on labels is more than enough to allow us to conduct a detailed back-in-time traceability search if requested by a partner, we are aware that often our customers lose track of this number once the fitting, the component, or the assembly, is taken out of the box and assembled on the unit.

TRACE-BACK ANALYSIS

The lack of a batch number unavoidably makes the trace-back analysis nearly impossible. generating wide areas of uncertainty when, in case of a technical issue or a quality review, the end user would be in need to exactly identify a component and its history. Not to mention if the source of the components are mixed, for example when an OEM is sourcing GOMAX parts both directly and from authorized GOMAX distributors.

GOMAX'S ANSWER

GOMAX definitive answer to this issue consists of a unique traceability number marked on each component. This number is linked to the batch number printed on the label on the box. So, for example, if you installed on your unit a GOMAX hose, but you forgot to keep track of the batch number indicated on the box of the fitting used, thanks to the GOMAX FULL TRACEABILITY SYSTEM,

just reporting the C&R - UNI EN number that you will be able to read on each component of the fitting used, we will be able to fully rebuild the history of that part. Once again, GOMAX sets a new standard in its industry offering a unique feature that guarantees to its users an even greater peace of mind granted by this extraordinary traceability system, joined with the world known superior quality and unbeaten performances of the GOMAX products.

DN2 QUADRA K

0780K

G057293



The thermoplastic capillary hose started the replacement of capillary copper pipe many years ago, introducing some advantages, like elimination of problems caused by vibrations as well as easier and quicker installation.

MR237

ART No.

ICH NO

Technical specification UNI EN1736 was developed in order to clarify and specify on this issue and explain a clear method how to measure the permeability of an hose assembly.

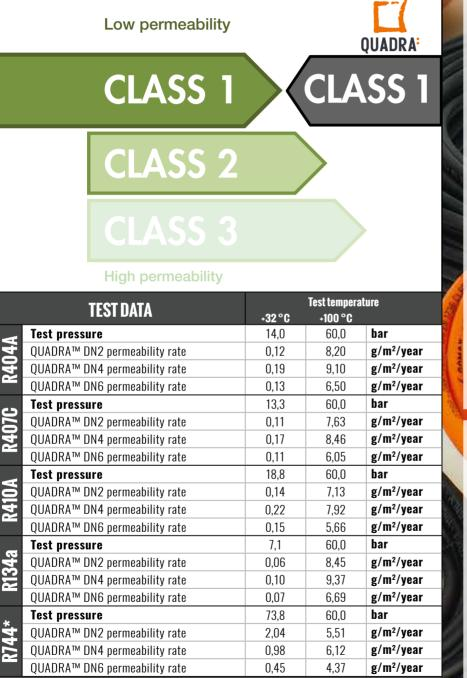
QUADRA flexible hoses match the most stringent class today available (CLASS 1).



PERMEABILITY

QUADRA: PLASTIC CAPILLARY HOSE

Permeability classification according to the European Standard EN 1736:2008 for non metallic tubes used in air conditioning and refrigeration systems



Figures indicated are average of all the highest obtained values converted from Helium to refrigerant leak rate, as specified within EN 1736:2008.

dures according with the relevant sections of EN 1736:2008 (R744 is not included into the specification). bar has been performed at 31°C (the maximum allowable temperature for the refrigerant to have saturated

R404A

R407C

R410A

Test report: BO-TIS-219890-TUV-01-03-12 issued by TÜV Italia The test method and procedures have been verified by TÜV Italia as third party. As a result of the assessment and inspection of the characteristics and performance of the permeability test mach utilized, carried out at the premises of Transfer Oil S.p.A. - Italy, TÜV Italia confirms that it meets the requirement

Transfer Oil declare that all GOMAX[®] OUADRA[™] flexible hoses are fully compliant to the normative. Measurement of permeability

have been conducted using leak detector mass spectrometer for the measurement of sniffing helium as specified within EN 1736:2008.

Tests results for all GOMAX® OUADRA™ flexible hoses, when calculated according to EN 1736:2008, achieves CLASS 1 both at 32°C and 100 °C. CLASS 1, as indicated on Normative reference table, is the most stringent permeability category today recognized by the standard.

In reality all GOMAX QUADRA flexible hose are, on average, approximately 95% less than the maximum value allowed as specified by CLASS 1 classification within EN1736:2008.

All QUADRA capillary hoses and fittings (DN2, DN4 and DN6 included), can be used with HCFC (R22), HFC (R134a, R404A, R407A, R407B, R407C. R410A. R507). but also CO₂ up to 120 bar/1740 psi from -45°C up to +130°C/ from -49° F up to $+266^{\circ}$ F, enabling installations onto machines operating in transcritical system.

120 hai


13

Possibility of supplying laid out capillary circuits to customer specification especially designed for pressure test points, gauges, pressure switches including the oil return circuits and oil level equalization, for air conditioning and refrigeration units of each type and size

CUSTOM MADE HOSE ASSEMBLY E AUMARA COMILIANTI HOSE -0789 - DNA - ACOR - UNITENT

UADRA:

PLASTIC CAPILLARY HOSE



The kitting service that we offer is of specific interest to the Original Equipment Manufacturer particularly those with standardized production models, line side feeding systems and modular construction.

Through one single part number the customer can now order all the capillary components of a specific unit instead of multiple part numbers from the bill of material (BOM), effectively reducing inventory control and associated costs.

The kit is delivered in a box and consists of all assemblies in lengths and configurations specified for the particular location.

This allows the operator to optimize the assembly line schedule and restocking requirements. 1313-131

OEM's KIT


Equipment

SERVICE

Service technicians also have the benefit of ordering tailor made kits to be forwarded directly to site, ready to install without the need of dedicated tools and unnecessary inventory. All the known time consuming activities of cutting, brazing and crimping are eradicated.

1

The operator is just called to set up the unit dedicating himself to one unique activity without loosing time. In every box, linked to a specific unit, the operator will only find the assemblies associated to that unit. The set up of the unit will result in an easier, faster, worry free installation. The same box can be delivered worldwide in case of service contracts, as spare parts for forecasted planned maintenance of any given unit.



The QUADRA system - comprising of thermoplastic flexible capillary hose, fittings in brass and dedicated tooling - gives quick production, in a few simple steps, with superior quality connections to the pressure test points, gauges, and pressure switches including the oil return circuits and oil level equalization, for air conditioning and refrigeration units of each type and size.

QUADRA SYSTEM



E Pr

UADRA

MORF SECURITY:

The use of QUADRA flexible hose eliminates the problems caused by the effect of vibrations that is associated with copper tubing, reducing sound levels and vibration transmission significantly and at the same time eliminating the risk of rupture and leak of refrigerant.

MORE SPEED:

The possibility of choosing between QUADRA hose already assembled at the factory in standard configurations, or to the customers own design, and the flexibility for the customer to be able to make on the spot their own QUADRA hose assemblies in the preferred configuration using the selection of fittings, components and tools of the QUADRA system, allows to reduce the time required to make circuits when compared to using rigid copper tubing.

MORE SIMPLICITY:

The complete system of fittings, accessories and tooling, and the great intuitiveness of the QUADRA system make the operation of assembly and connections not only faster but, above all, more simple and consequently more secure. In contrast to the brazing or bending operations that are necessary for rigid copper tubing, installation and connection of QUA-DRA flexible hose does not need any particular specialization so making the connecting operation within anyone's ability.

The large fitting range available and the dedicated assembly tooling for the QUADRA hose allows the operator to assemble the machine, or carry out maintenance and to work quickly, flexibly and securely, reducing to a minimum or eliminating completely the need of brazing operations.

Inner tube material

Thermoplastic polymer.

Reinforcing material

Polyester braid of high tensile strength with high modulus.

Cover material (black - orange)

Thermoplastic polymer.

The materials used to build the hose and fittings make both the DN2, DN4 and DN6 QUADRA capillary hoses compatible with all refrigerant fluids in the HCFC, HFC families. Meets and exceeds UNI EN 1736 standards.

200 hrs UV TEST

The test was made using a specific equipment called "Solar Box ERICHSEN mod. S1D (Xenon Lamp)". The duration of the test has been 200 hours in total.

The evaluation is based on the observation of the grey tones of the samples: the samples should not change their grey scale.

The evaluation is expressed on a scale from 1 to 5, where 1 is very bad and 5 is excellent.



"Restriction of the use of certain hazardous substances in electrical and electronic equipment'

All OUADRA products meet the minimum requirements of the **RoHS** directive





- The orange sample achieved rating 4 (good).
- The black sample achieved rating 5 (excellent).
- Hence it follows that for all applications where the hoses are exposed to direct and frequent sunlight, black Quadra hoses are to be preferred.

Transfer Oil S.p.A, more than 20 years ago, was one of the first companies in its sector to achieve certification of its Quality Management System in accordance with the internationally recognised standard ISO 9001. With awareness that environment and environmental sustainability are fundamental core values for both society and for the future expansion of our company, Transfer Oil has strived for, and achieved, another important goal, the certification of our Environmental Management System in accordance with the internationally recognised environmental standard ISO 14001.

QUALITY SYSTEM

EMS-64271S

TRANSFER OIL S.P.A.

ISO 14001:2004

IAF

행학원일

CERTIFICATO N.

CERTIFICATE No.

PLASTIC CAPILLARY HOSE

T

TRANSFER OIL S.P.A.

150 9001-20

OHS-2513

TRANSFER OIL S.P.A.

3

20

CERTIFICATO N.

CERTIFICATE NO

CERTIFICATO N.

CERTIFICATE NO

34155/16/S

And Annual States of the

The state

TRANSFER OIL

The Values and Ethical Code of Transfer Oil S.o.A.

RA:

Net

TRANSFER OIL




Proof pressure test stand able to pressurize hose assemblies up to 6.000 bar (87000 psi)



Burst test stand capable of performing burst tests on hose assemblies up to 10.000 (145000 psi)



Special anti-humidity cardboard mounted on a ISPM 15 compliant Wooden Euro pallet 80 cm x 120 cm, in order to offer more reliable boxes during shipment both sea shipment and truck delivery.






The accuracy of measurement of the dimensions of the inserts and ferrules are essential for the proper use and operation of the QUADRA System. The measuring device we added to pursue this improvement in accuracy is a laser-scanner. With this equipment you get accurate and precise measurements of the fittings.

The instrument has an accuracy of up to several microns and will result in benefits such as greater accuracy in measurements with a guarantee to provide exact informations and detect measurements that are impossible to get manually.

The addition of this new instrument comes under the innovative Transfer Oil: investments in new technologies to provide an avant-garde service and maximum efficiency to customers.

APPLICATIONS



The **QUADRA DN2** flexible thermoplastic capillary hose, in two colors orange and black, represent the most efficient and developed system for the connection of pressure gauges, pressure switches and pressure test points.

Transfer Oil advice the standardization of use of the QUADRA DN2 hose, choosing the orange color for the high pressure circuits and the black color for the low pressure circuits, so identifying in an unambiguous way the two parts of the circuit.

This reduces the possibilities of misconnections of the two pressure lines of the machine during production and maintenance.

The extraordinary number of QUADRA DN2 fittings covers all possible types of installations, making the need of copper rigid tubes and capillaries unnecessary.

QUADRA DN2 hoses and fittings can be easily assembled using the specific QUADRA hand pliers RXA007, or the all new ELECTRIC PLIER RXA011-RXA012.



TECHNICAL DATA

PERFORMANCE and condition of use

				\bigcirc	\bigcirc		R	Å	
non UL part number		part number	UL APPROVED	DN	OD	BEND Radius		CRIMPING DIAMETER	
50m	10m	50m	10m	mm	mm	mm		Ø mm	
0780C 0780BC	<mark>0780K</mark> 0780BK	0380C 0380BC	<mark>0380K</mark> 0380BK	DN2	6,1	10	7±0,1	NA	7 -0,2 7 +0,1

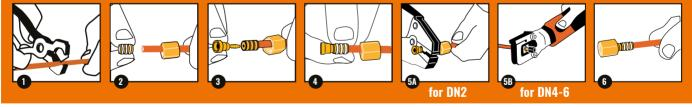
	bar			bar		·	•
	WP			BP		N	Л
bar	MPa	psi	bar	MPa	psi	min °C	max°C
120	12,0	1740	600	60	8700	-45°	+130°

PERMITTED FLUIDS

Type of Gas	Type of Oil
HFC (R134a, R404A, R407A, R407B, R407C, R410A, R507)	polyol ester based
HCFC (R22)	mineral oils
R744	polyol ester based

(ification of QUADRA capillary hoses ling to Directive 97/23/CE
PART NUMBER	CLASSIFICATION
0780C 0780BC 0780K 0780K 0780BK	paragraph 3 article 3

Assembly instructions for crimping fittings for QUADRA DN2 capillary hose



Cut the QUADRA capillary hose to the required lenght using the special WXAOO4 cutter Slip the nut over the hose (depending on fitting type). Ensure that the threaded side is pointing towards the end of the hose that needs the assembling.

When pushing the ferrule over the hose end, ensure its correct positioning, in line with the hose end. Push the insert into the hose end you wnat to assemble.

Pay attention not to move the components already fitted and slide the ferrule over the hose towards the insert positioning it in line with the insert.

 Crimp the ferrule with our hand pliers tupe RXA007,
up to the limit stop of the
pliers: once the optimal
deformation has been achieved the pliers will open automatically.

N

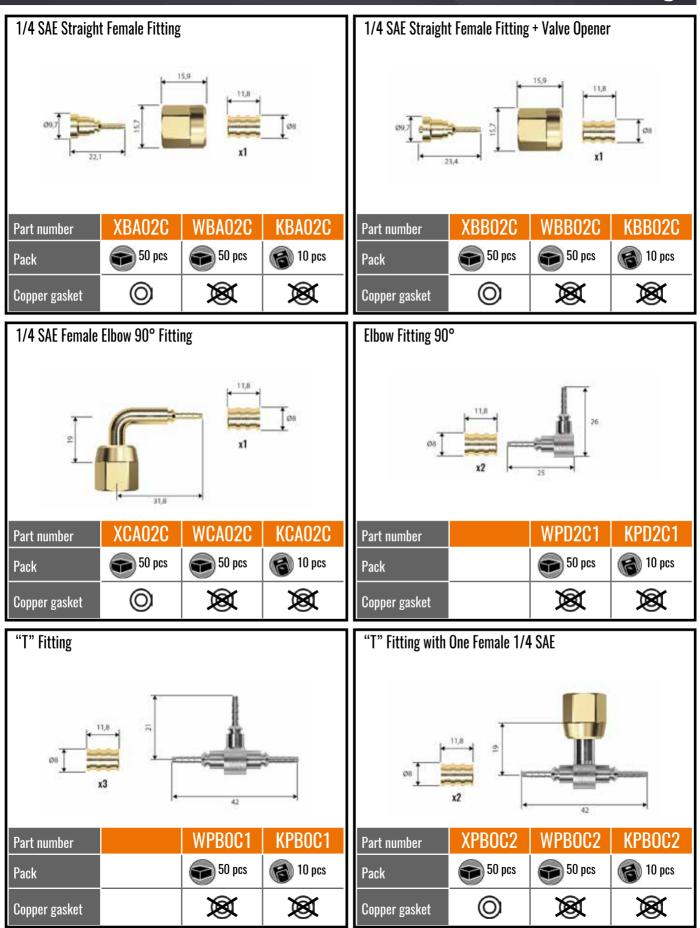
Crimp the ferrule using our pliers cod. RXA010.The deformation is achieved when the plier release. The assembling is finished and the eventual nut can easily slide over the ferrule: check the correct positioning of the componendts and make sure the entire surfaceof the ferrule has been swaged.

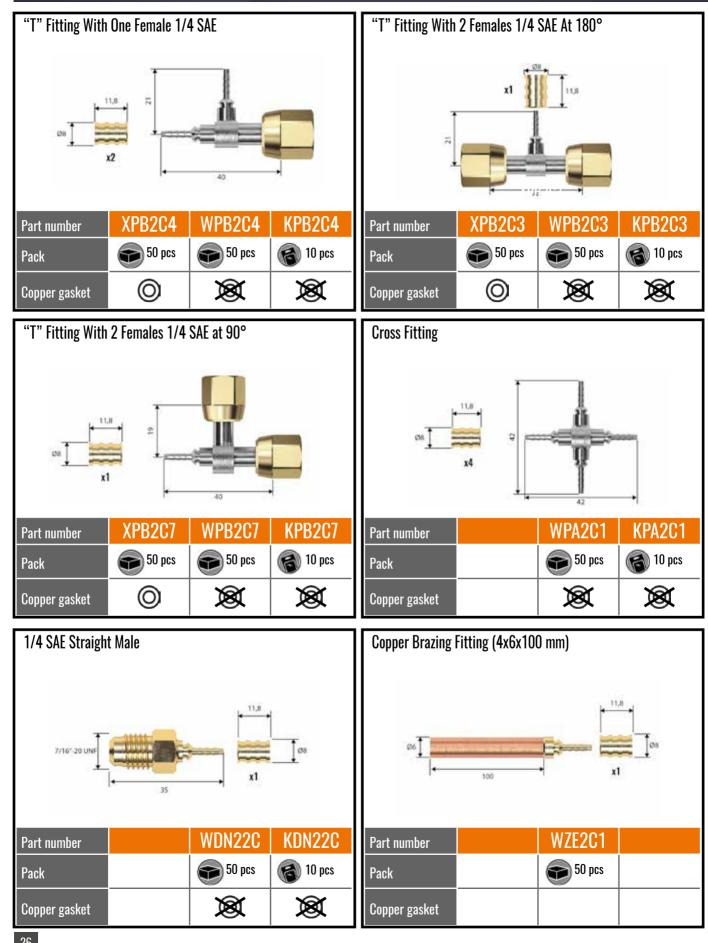
Note:

Once the hose has been installed in the system, do not move or rotate it, to avoid unscrewing of the nut or damaging the fitting and the risk of leakage. Do not exceed maximum performance limits. Respect the nut torque value: - Torque wrench 14 7/16"-20 UNF for 1/4" SAE connections | 16 ÷ 18 N·m. Do not exceed 20 N·m - Torque wrench 22 5/8"-18 UNF for 3/8" SAE connections | 30 ÷ 32 N·m. Do not exceed 34 N·m.

 \mathbf{O}

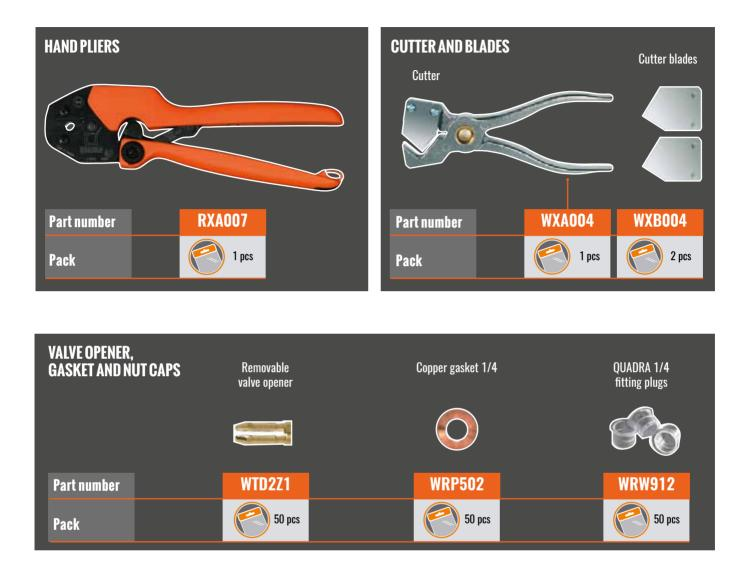
QUADRA DN2 fittings





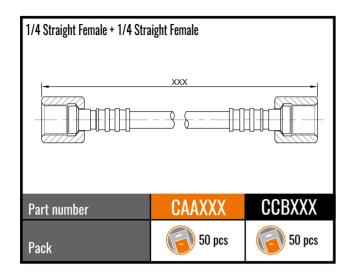
0

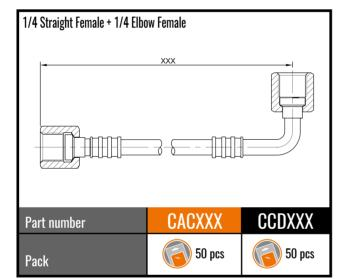
accessories for QUADRA DN2 hoses

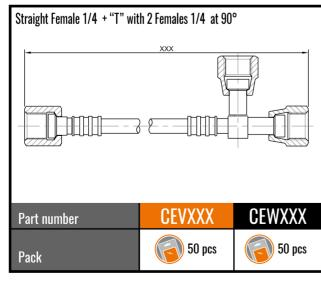


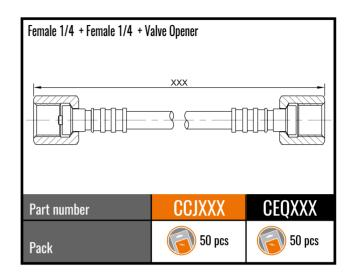


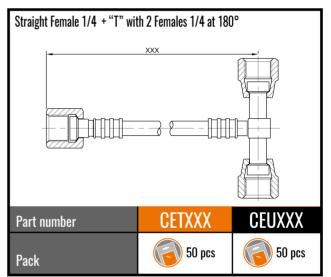
QUADRA DN2 assembled capillary hoses

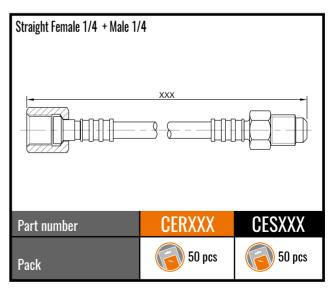










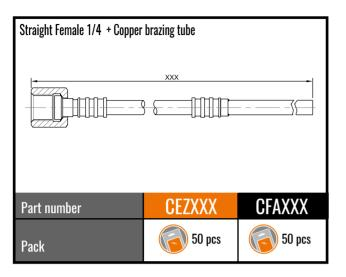


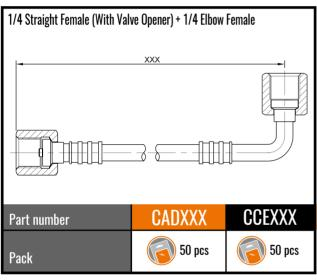
- QUADRA orange - QUADRA black

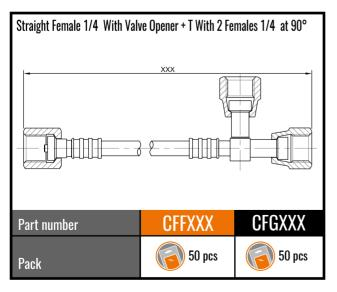
XXX - total length of QUADRA capillary hose in cm (multiple lengths of 10 cm)

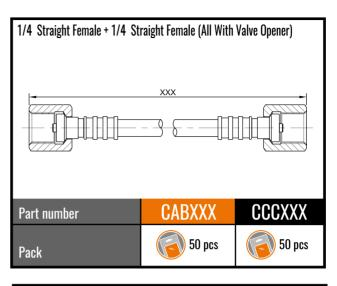


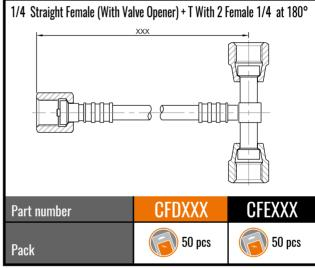
QUADRA DN2 assembled capillary hoses

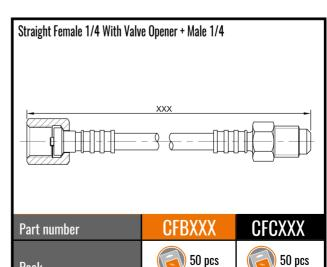






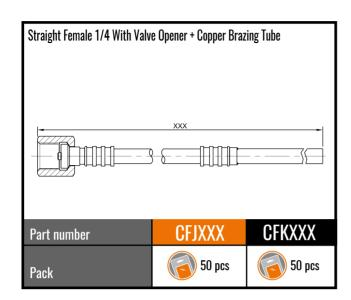


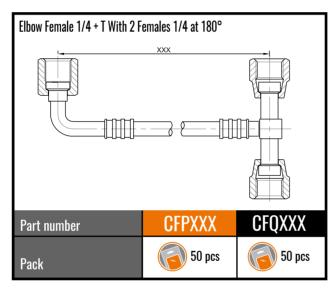


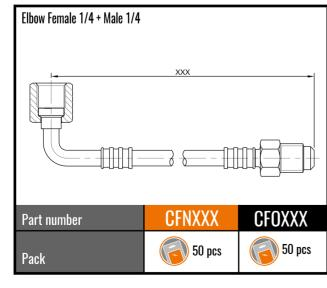


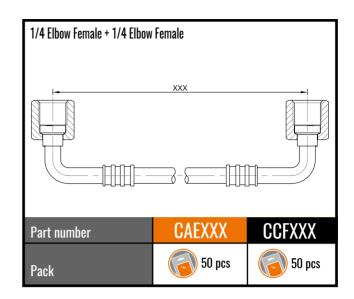
Pack

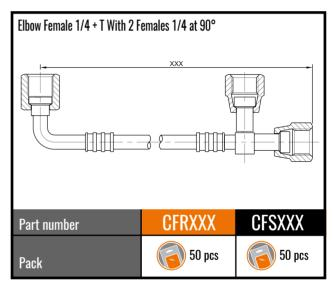
QUADRA DN2 assembled capillary hoses

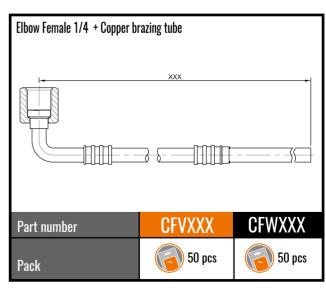










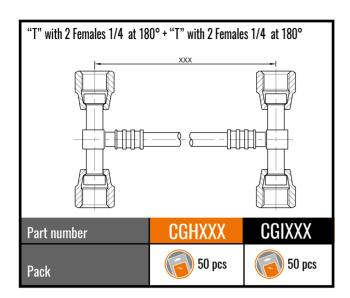


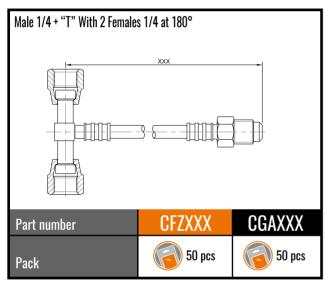
- QUADRA orange - QUADRA black

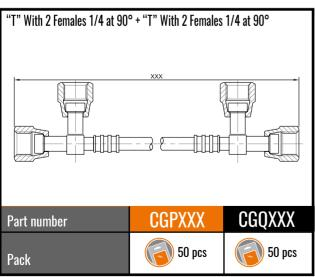
XXX - total length of QUADRA capillary hose in cm (multiple lengths of 10 cm)

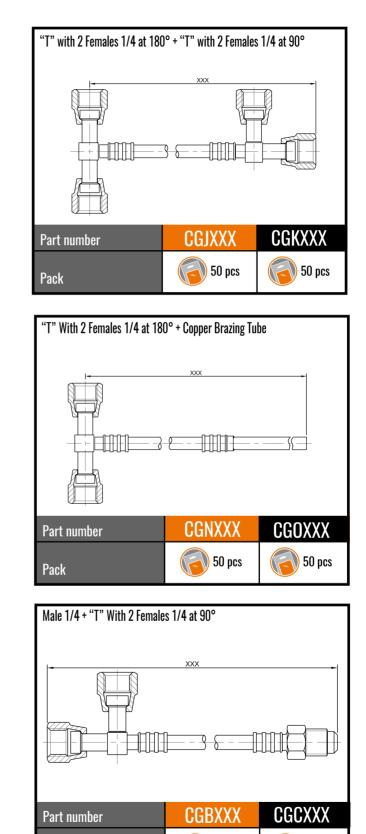
 \mathbf{O}











50 pcs

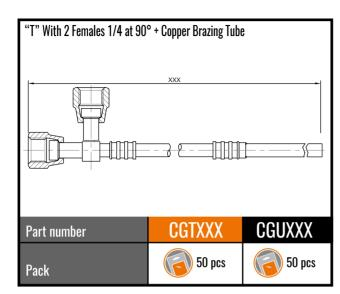
Pack

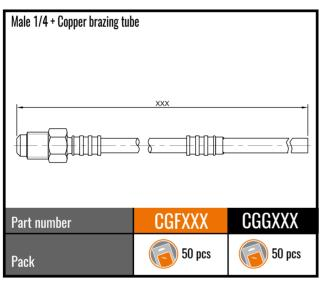
50 pcs

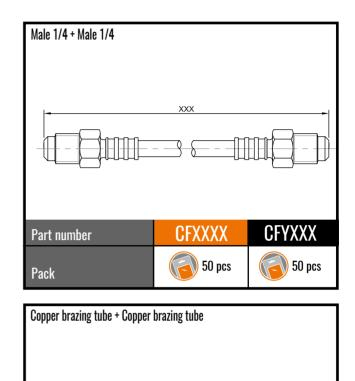
DRA[:] I

 \mathbf{O}

QUADRA DN2 assembled capillary hoses







98

CGZXXX

50 pcs

CHAXXX

) 50 pcs



Part number

Pack

QUADRA SPECIAL BRASS NUT

SPECIAL NUT - 100% BLACK BRASS CORROSION FREE

Further great news for the QUADRA range, the backbone of the GOMAX product line, is the introduction of a revised swivel nut design for the SAE inserts. The new swivel nut is fully machined from solid brass and its hexagon is inscribed in the circumference ensuring superior mechanical strength in the same compact envelope. The end result is an **extremely solid, corrosion-resistant component**, characterized by a distinctive look distinguished by the jet black finish that makes QUADRA products installed on the best units in over 60 countries around the world, immediately recognizable.


- Fully machined from solid brass bar;
- Hexagon inscribed in its circumference;
- Superior mechanical strength;
- Extremely solid, corrosion-resistant component.



- Developed around a specific brass alloy with an higher content of copper;
- The copper provides more resistance to mechanical stress;
- ✓ Ideal also for desert and off shore installations, harsh conditions;
- ✓ Corrosion free



APPLICATIONS



QUADRA: I ACCESSORIES The **QUADRA DN4** flexible thermoplastic capillary hose, in two colors orange and black, are the ideal solution for equalizing and oil return lines.

The **QUADRA DN4** hoses have an internal diameter of 4 mm and therefore they can substitute copper rigid tubing of OD 6 mm or 1/4".

The **QUADRA DN4** hoses can be easily assembled with suitable fittings and crimped using the specific hydraulic crimper RXA005, or the all new ELECTRIC PLIER RXA011-RXA012.

The QUADRA DN4 hose can also be used, at the choice of the user, also for connection to the pressure gauges, pressure switches and test points as with QUADRA DN2.



TECHNICAL DATA

PERFORMANCE and condition of use



Ear			bar				
	WP			BP		W	Л
bar	MPa	psi	bar	MPa	psi	min °C	max°C
120	12,0	1740	600	60	8700	-45°	+130°

PERMITTED FLUIDS

Type of Gas	Type of Oil
HFC (R134a, R404A, R407A, R407B, R407C, R410A, R507)	polyol ester based
HCFC (R22)	mineral oils
R744	polyol ester based

	(ification of QUADRA capillary hoses ling to Directive 97/23/CE
PAR	T NUMBER	CLASSIFICATION
078	OBC	paragraph 3 article 3

Assembly instructions for crimping fittings for QUADRA DN4 capillary hose



Cut the QUADRA capillary hose to the required lenght using the special WXAOO4 cutter Slip the nut over the hose (depending on fitting type). Ensure that the threaded side is pointing towards the end of the hose that needs the assembling.

When pushing the ferrule over the hose end, ensure its correct positioning, in line with the hose end. Push the insert into the hose end you wnat to assemble.

Pay attention not to move the components already fitted and slide the ferrule over the hose towards the insert positioning it in line with the insert. Crimp the ferrule with our hand pliers tupe RXA007, up to the limit stop of the pliers: once the optimal deformation has been achieved the pliers will open automatically.

x

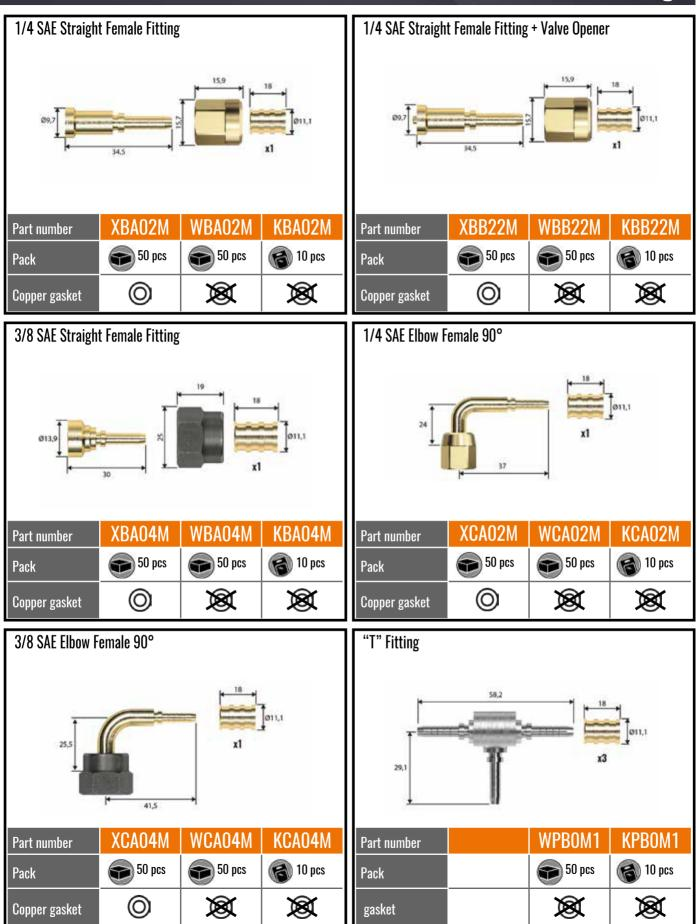
Crimp the ferrule using our pliers cod. RXA010.The deformation is achieved when the plier release. The assembling is finished and the eventual nut can easily slide over the ferrule: check the correct positioning of the componendts and make sure the entire surfaceof the ferrule has been swaged.

Note:

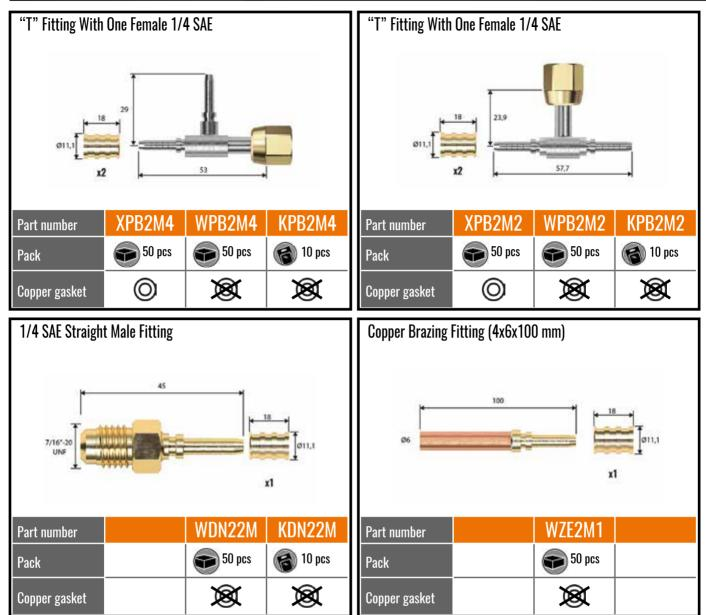
Once the hose has been installed in the system, do not move or rotate it, to avoid unscrewing of the nut or damaging the fitting and the risk of leakage. Do not exceed maximum performance limits. Respect the nut torque value: - Torque wrench 14 7/16"-20 UNF for 1/4" SAE connections | 16 ÷ 18 N·m. Do not exceed 20 N·m - Torque wrench 22 5/8"-18 UNF for 3/8" SAE connections | 30 ÷ 32 N·m. Do not exceed 34 N·m.

 \mathbf{O}

QUADRA DN4 fittings



QUADRA DN4 fittings



O

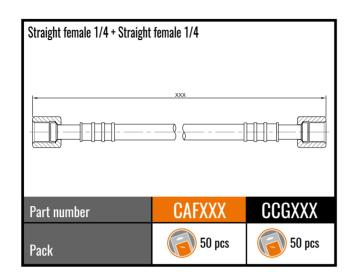
ADRA[:] I

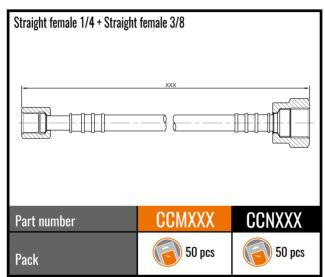


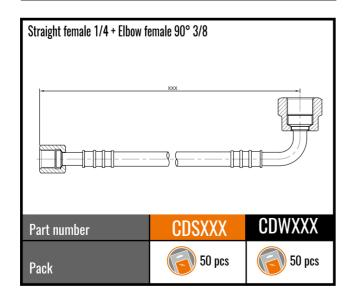


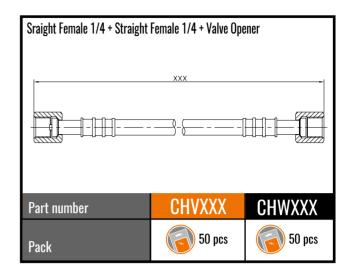


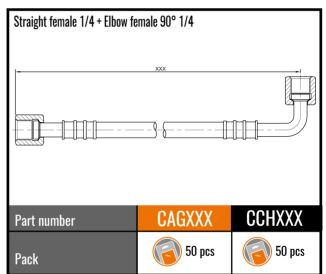
QUADRA: C DN6 QUADRA: C DN4 QUADRA: C DN2 ACKAGES . Ο

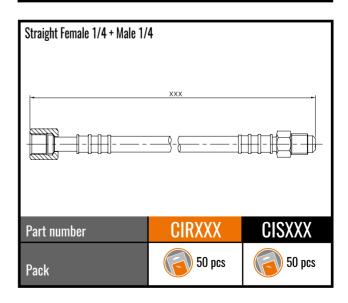




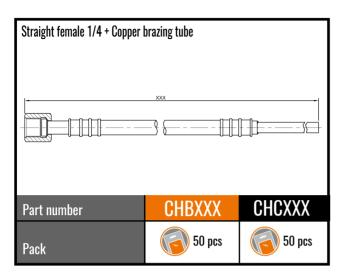


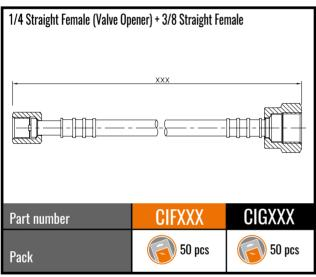


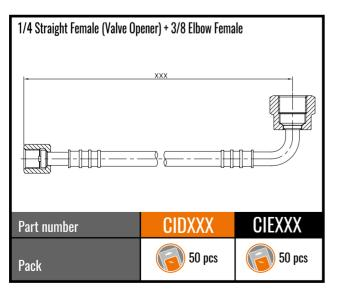


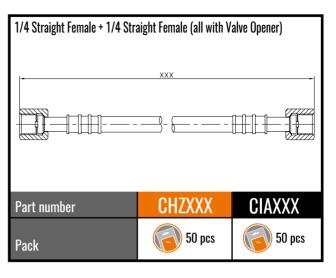


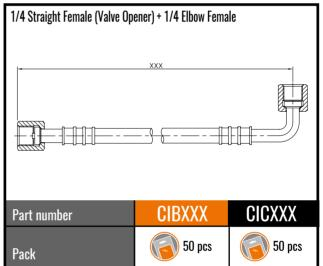
 \mathbf{O}

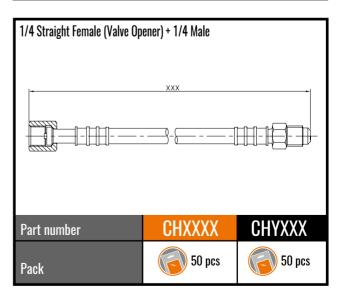




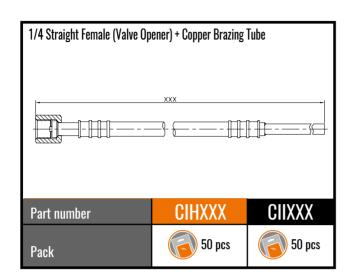


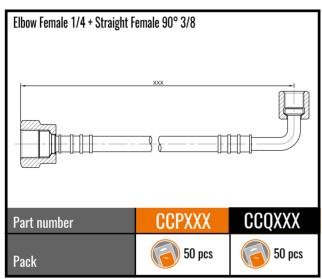


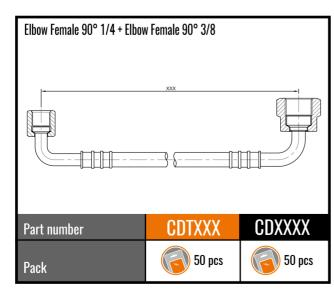


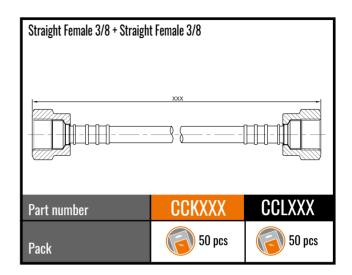


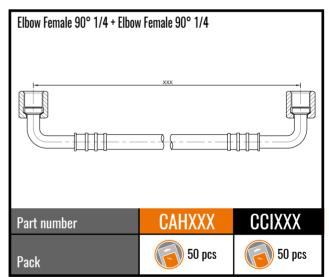
- QUADRA orange - QUADRA black XXX - total length of QUADRA capillary hose in cm (multiple lengths of 10 cm)

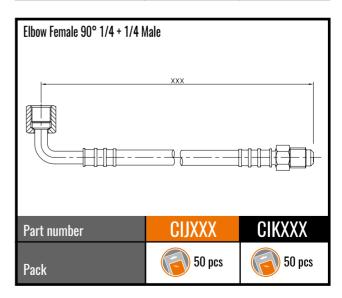




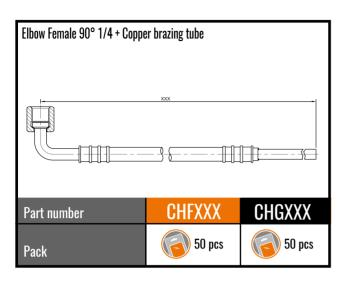


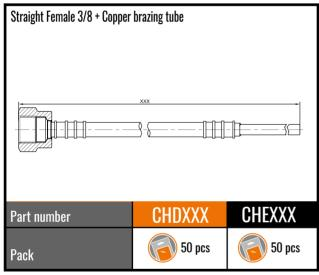


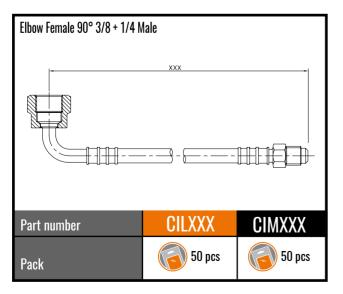


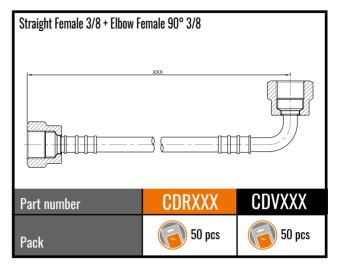


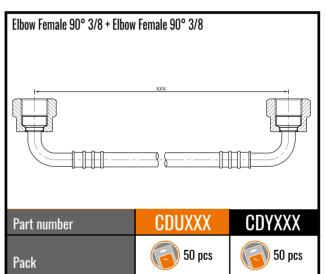
 \mathbf{O}

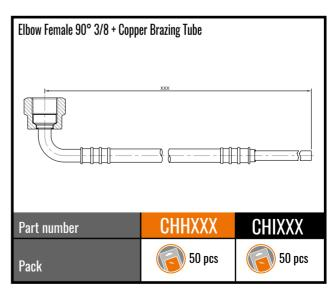












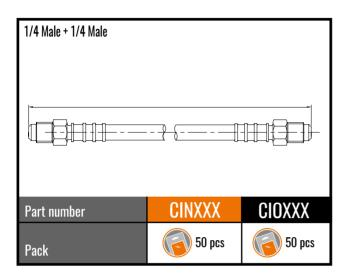
- QUADRA orange - QUADRA black XXX - total length of QUADRA capillary hose in cm (multiple lengths of 10 cm)

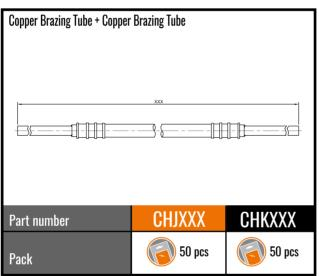
ADRA:

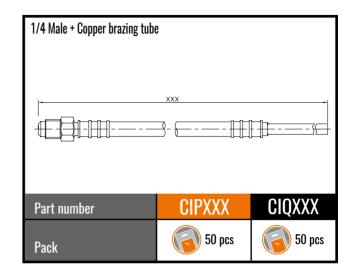
 \mathbf{O}

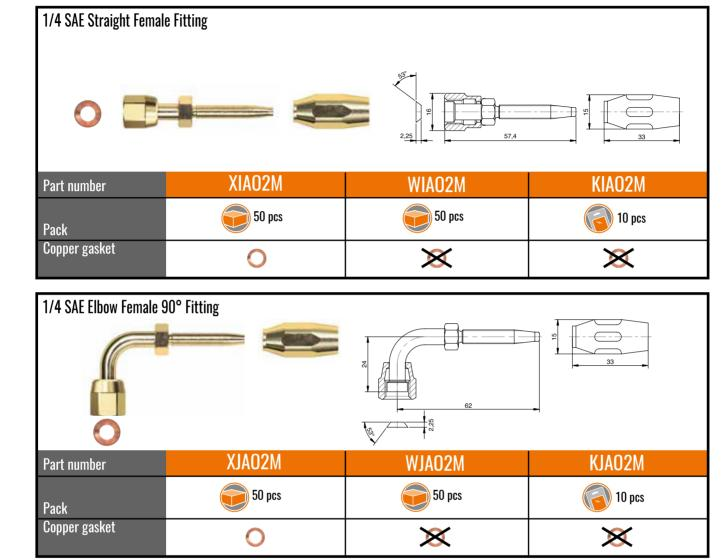
DRA:

QUADRA DN4 assembled capillary hoses









QUADRA REUSABLE FITTINGS

Assembly instructions for reusable fittings for QUADRA DN4 capillary hose



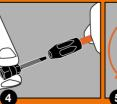
Cut QUADRA DN4 capillary hose to the required length using our cutter for capillary hoses type WXA004.



Push the ferrule over the hose end you want to assemble. To make the operation easier we advise that you lubricate the components with refrigeration oil.



Screw counter clockwise, by hand, the first turns of the thread of the ferrule. A suitable wrench screw counter clockwise until the ferrule is in line with the hose



Place the insert into the hose end you want to assemble. To make the operation easier we advise that you lubricate the componen-ts with refrigeration oil.



wrench and a counter wrench.


1-11-5 6



CKAGES

.

APPLICATIONS



NA O

QUADRA: I ACCESSORIES

QUADRA **DN6**

The **QUADRA DN6** flexible thermoplastic hose is the latest QUADRA development in the world of flexible hoses for air conditioning and refrigeration systems.

The QUADRA DN6 is characterized by an internal diameter of 6 mm, and therefore they can substitute copper rigid tubing of OD 8 mm or 5/16".

The larger internal diameter reduces the pressure drop and makes the use of this hose possible on larger systems for the oil return lines and for the oil equalization systems.

The crimping fittings for the QUADRA DN6 hose are available with connections of 1/4" SAE and 3/8" SAE and can be connected to the hose using the same hydraulic pliers RXA005 as used with the QUADRA DN4 hose. For large scale production it is now possible to use the new worktop crimper RXA011-RXA012 which easily crimps the fittings for QUADRA DN2, DN4 e DN6 hoses.



TECHNICAL DATA

PERFORMANCE and condition of use



	bar	1	Char					
	WP			BP		٧	Л	
bar	MPa	psi	bar	MPa	psi	min °C	max°C	
120	12,0	1740	600	60	8700	-45°	+130°	

PERMITTED FLUIDS	
Type of Gas	Type of Oil
HFC (R134a, R404A, R407A, R407B, R407C, R410A, R507)	polyol ester based
HCFC (R22)	mineral oils
R744	polyol ester based

	ification of QUADRA capillary hoses ling to Directive 97/23/CE
PART NUMBER	CLASSIFICATION
0780C 0780BC 0780K 0780BK	paragraph 3 article 3



Cut the QUADRA capillary hose to the required lenght using the special WXAOO4 cutter Slip the nut over the hose (depending on fitting type). Ensure that the threaded side is pointing towards the end of the hose that needs the assembling.

When pushing the ferrule over the hose end, ensure its correct positioning, in line with the hose end. Push the insert into the hose end you wnat to assemble.

Pay attention not to move the components already fitted and slide the ferrule over the hose towards the insert positioning it in line with the insert. Crimp the ferrule with our hand pliers tupe RXA007, up to the limit stop of the pliers: once the optimal deformation has been achieved the pliers will open automatically. Crimp the ferrule using our pliers cod. RXA010.The deformation is achieved when the plier release.

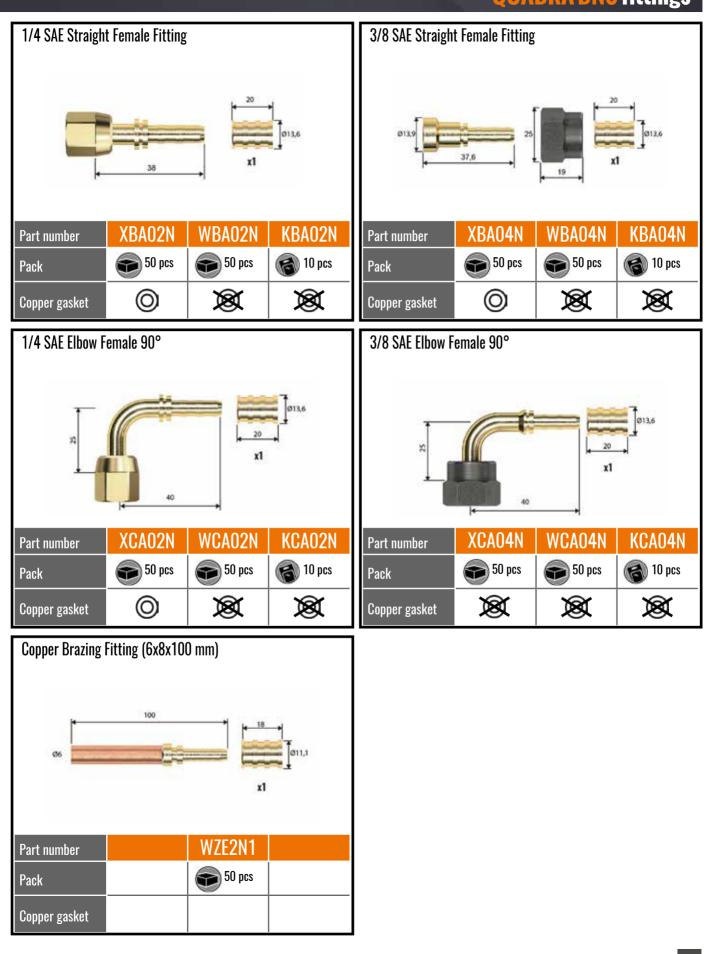
The assembling is finished and the eventual nut can easily slide over the ferrule: check the correct positioning of the components and make sure the entire surfaced the ferrule has been swaged.

Note:

Once the hose has been installed in the system, do not move or rotate it, to avoid unscrewing of the nut or damaging the fitting and the risk of leakage. Do not exceed maximum performance limits. Respect the nut torque value: - Torque wrench 14 7/16"-20 UNF for 1/4" SAE connections | 16 ÷ 18 N·m. Do not exceed 20 N·m - Torque wrench 22 5/8"-18 UNF for 3/8" SAE connections | 30 ÷ 32 N·m. Do not exceed 34 N·m.


 \mathbf{O}


QUADRA DN6 fittings



Ο

accessories for QUADRA DN6 hoses



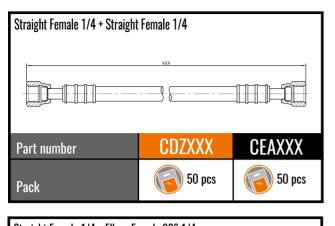


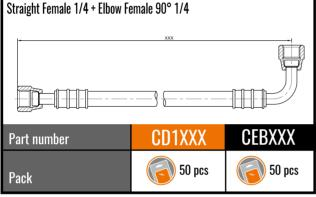


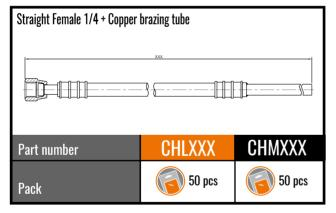
 \mathbf{O}

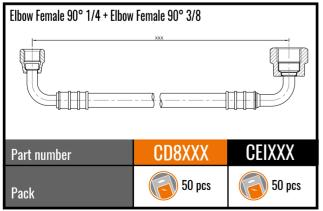
JRIES

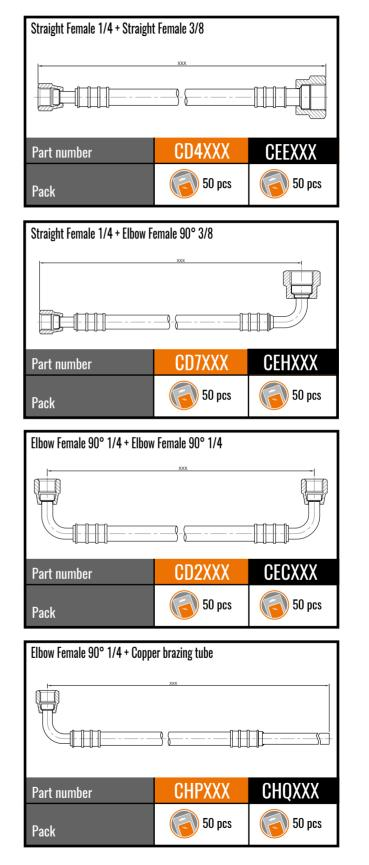
ADRA[:] I



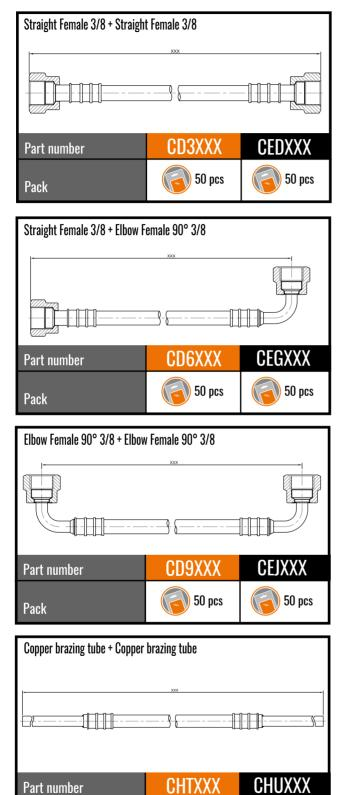




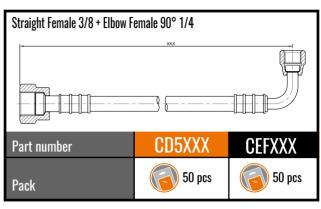


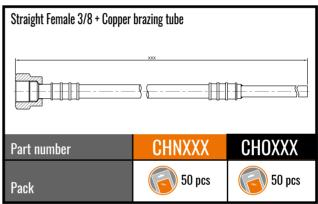


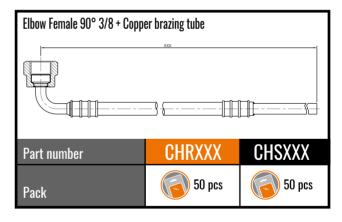




50 pcs







) 50 pcs

Pack

0

QUADRA PACKAGES

THE NEW QUADRA PACKAGES

Born to make life easier for the retailer and the customer alike, the new Quadra packages widen the range, making it even more functional and adaptable in any sales context and any kind of use.

Not all customers are interested in purchasing large quantities of materials, and the chance to buy smaller product quantities makes the Quadra range appealing even for installers and small builders.


The products are also available in new blister packs, bags and boxes.

The new packaging is not only easy to use but are also very attractive.

The graphics and colours used make them very effective.

Their high impact graphics make them easily recognizable and identifiable.

The new packages are perfect for putting on display, clearly displaying the products to the public.





KEY PACKAGES QUADRA PRODUCTS

A handy Floor Display unit holding an assortment of QUADRA products and accessories. A simple way to promote and support your business in your retail network.

W00006		W	00007	W00008		
DN2 DISPLAY		DN2 DI	N4 DISPLAY	DN2 DN4 DN6 DISPLAY		
40 pcs	KBA02C	20 pcs	KBA02C	20 pcs	KBA02C	
40 pcs	KBB02C	20 pcs	KBB02C	20 pcs	KBB02C	
40 pcs	KCA02C	20 pcs	KCA02C	20 pcs	KCA02C	
40 pcs	KPB0C1	20 pcs	KPBOC1	20 pcs	KPBOC1	
40 pcs	KPB0C2	20 pcs	KPBOC2	20 pcs	KPBOC2	
50 pcs	WZE2C1	20 pcs	KDN22C	20 pcs	KBA02M	
40 pcs	KDN22C	20 pcs	KPD2C1	20 pcs	KCA02M	
20 pcs	KPD2C1	40 pcs	KBA02M	20 pcs	KBA04M	
4 pcs	WXB004	30 pcs	KCAO2M	20 pcs	KCAO4M	
2 pcs	WXA004	20 pcs	KBA04M	20 pcs	KPB0M1	
2 pcs	RXA007	20 pcs	KCAO4M	20 pcs	KDN22M	
100 pcs	WRP502	20 pcs	KPBOM1	30 pcs	KBA02N	
100 pcs	WTD2Z1	20 pcs	KDN22M	20 pcs	KBA04N	
60 m	0780BK	20 pcs	KPB2M2	30 pcs	KCA02N	
60 m	0780K	4 pcs	WXB004	20 pcs	KCA04N	
		2 pcs	WXA004	4 pcs	WXB004	
		2 pcs	RXA007	2 pcs	WXA004	
		100 pcs	WRP502	2 pcs	RXA007	
		100 pcs	WTD2Z1	100 pcs	WRP502	
		20 m	0780BK	100 pcs	WTD2Z1	
		20 m	0780K	20 m	0780BK	
		20 m	0789BK	20 m	0780K	
2		20 m	0789K	20 m	0789BK	
				20 m	0789K	
				20 m	0786K	
				20 m	0786BK	

flexible bases and fittings for ACER

I

of which all is

CHES

ON SYSTEM.

OIL RETURN LINES

PRESSURE GAUGES

54

QUADRA CASE

We are glad to introduce our NEW QUADRA CASE. As we are aware that dimensions and comfort matters when we are talking about work, the new QUADRA case is now a briefcase and features a sturdy outer case with a new foam inner divider for the different tools and boxes. Boxes can individually be removed and easily taken to the workstation.

The full case has new part number W00005 and includes more items than before:

- 10 meters of QUADRA DN2 ORANGE HOSE
- 10 meters of QUADRA DN2 BLACK HOSE
- 1 pcs of QUADRA HAND PLIER DN2
- 1 pcs of CUTTER
- 2 pcs of BLADES FOR CUTTER
- 20 pcs of DN2 STRAIGHT FEMALE
- 20 pcs of DN2 STRAIGHT FEMALE WITH VALVE
- 10 pcs of DN2 ELBOW 90° FEMALE 1/4 SAE(7/16 UN) P

The empty case can be ordered with new part number MR293.

- 10 pcs of DN2 "TEE"
- 10 pcs of DN2 "TEE" FITTING WITH 1 FEMALE 1/4 SAE
- 50 pcs of COPPER GASKET 1/4 SAE DN2 -DN4
- 50 pcs of REMOVABLE VALVE OPENER -DN2
- 10 pcs of DN2 MALE 1/4 (7/16-20 UNF)
- 4 pcs of DN2 CROSS FITTING
- 2 pcs of DN2 COPPER BRAZING TUBE MALE
- 5 pcs of DN2 "TEE" FITTING WITH 2 FEMALES 1/4 SAE AT 180°



ELECTRIC PLIER QUADRA

The Electric Plier Quadra RXA011 (in bundle) RXA012 (full) is a tool designed to be powerful, reliable and at the same time easy to use with its long lasting battery.

The benefits of using our new Quadra Electric Plier are from the extremely compact design which will be particularly appreciated by our customers. It is lightweight for ease of transport, ease of use and simplifies assembling operations:

- Reduced physical effort compared with a manual plier.
- Single hand crimping operation. The weight of the plier is just 2,4 Kg.
- No cables around the working station. Long lasting battery with quick recharge battery charger.
- Very useful for "T" fittings crimping, or complex multi-section assemblies.
- High return mechanism, allowing quicker assembling cycles.
- Quick replacement of dies.
- For customers with high production volumes the use of more than one Quadra Electric Plier will massively increase productivity as more operators may crimp simultaneously, filling any production peaks.
- Easy maintenance. The Quadra Electric plier needs to be checked only every 20,000 crimping cycles.

FEATURES

- Light and compact design
- Ergonomic design, single hand operation
- 270° rotating head
- Pressure control by means of electronic pressure sensor
- Manual return
- Mini-USB interface:
- Cycles reading (crimping curve) and error messages
- Service assistance control
- Software included
- Battery charge indicator

Maximum opening	150 mm²
Compression force	45 kN
Working pressure	550 bar (55MPa)
Maximum stroke	16 mm
Battery voltage	18 V
Battery size (capacity)	1,5 Ah
Weight RXA010	2,4 kg
Dimensions	380 x 123 x 80 mm



ELECTRIC PLIER QUADRA



RXA011 QUADRA ELECTRIC PLIER BUNDLE

RXA010 QUADRA ELECTRIC PLIER - Battery hydraulic crimping machine 45 kN

RXB030 BATTERY LI-ION - QUADRA PLIER - Battery Li-Ion 18V 1.5Ah (RA12)

RXB031 BATTERY CHARGER - QUADRA PLIER - Battery charger

• USB cable and Software (CD) • Set of dies DN2, DN4 and DN6 • Tool and accessories case

• Dimensions of the case: 450 x 360 x 140 mm • Total weight: 5,3 Kg

RXA012 QUADRA ELECTRIC PLIER FULL

RXA010	RXA010 QUADRA ELECTRIC PLIER $$ - Battery operated hydraulic crimping machine 45 Kn
RXB030	BATTERY LI-ION - QUADRA PLIER - Battery Li-Ion 18V 1.5Ah (RA12)
RXB031	BATTERY CHARGER - QUADRA PLIER - Battery charger
RXB030	BAT TERY LI-ION - QUADRA PLIER - Spare Li-Ion 18V 1.5Ah battery
RXB032	QUADRA PLIER DESKTOP BASE - DC bench power supply

• USB cable and Software (CD) • Set of dies DN2, DN4 and DN6 • Tool and accessories case

• Dimensions of the case: 450 x 360 x 140 mm • Total weight: 6,5 Kg



ACCESSORIES FOR QUADRA HOSES

DN29

DN39

DN55

COR-SAFE PF

0590

059D

059E



ABRASION AND CHEMICAL RESISTANT CORRUGATED HOSE PROTECTOR / CONDUIT

1+1/8

1+1/2

2+1/8

29,2

39,6

55,2

A hose and cable protector system with a large temperature range and exceptional wear and chemical resistance features for the hardest applications, while still maintaining a high degree of flexibility through the corrugated design.

1,150

1,559

2,173

36,0

46,6

64,0

1,417

1,835

2,520

130

160

280

0,087

0,108

0,188

The polyester material (high performance engineering polymer) makes it the ideal choice for hose and cable systems that operate in low temperature environment without losing the flexibility of the hose assembly. If the entire length of hose or bundles needs to be protected from outside possible hazardous substances.



ACCESSORIES FOR QUADRA HOSES









FEATURES

Permitted Fluids

HFO/HFC (R134a, R404A, R407A, R407B, R407C, R410A, R507, R32, R448A, R449A, R450A, R513A, R1234yf, R1234ze) R744, R290

Specifications

Fully compliant to Directive 97/2/ CE - paragraph 3 article 3 RoHS 2011/65/EU compliant WEEE 2002/96/EC compliant REACH 1907/2006 compliant

Configuration

Loose coils of 50m and 10m Fittings available in 10 and 50 pieces boxes Factory made assemblies available in various configurations.

Temperature Range

TS - Min allowable temperature Class -45°C | (-50°F) TS - Max allowable temperature Class +130°C | (+266°F)

BENEFITS



Quick assembling



Easy & safe (no welding / no brazing)



Class 1 permeation



Noise reduction



Resilient to compressor vibrations

APPLICATIONS

In a few simple steps, the quadra system (hoses, fittings, tooling) gives quick production with superior quality connections to the pressure test points, gauges, and pressure switches.

The Quadra system is designed for the oil return circuits and oil level equalization on condensing units and AC equipment of each type and size.





QUADRA DN2

The most efficient solution for the connection of pressure gauges, pressure switches and pressure test points. The QUADRA DN2 hoses have an internal diameter of 2 mm and therefore they can substitute capillary rigid copper tubing.





QUADRA DN4

The ideal solution for equalizing and oil return lines. The QUADRA DN4 hoses have an internal diameter of 4 mm and therefore they can substitute rigid copper tubing of OD 6 mm or 1/4".





QUADRA DN6

The perfect solution for the oil return lines and for the oil equalization systems. The QUADRA DN6 hoses are characterized by an internal diameter of 6 mm, and therefore they can substitute rigid copper tubing of OD 8 mm or 5/16".

THERMOPLASTIC HOSE INSTALLATION FACTORS

THERMOPLASTIC HOSE INSTALLATION FACTORS

The specifications and particular conditions of use also determine the limits for the correct use of Gomax products. Accordingly, Transfer Oil can neither declare nor guarantee that any item will be suitable for a given applications: it is the business of users to apply their knowledge of the relevant details and carry out such tests as may be needed to ensure the selection of the item best suited for the particular requirements, eliminating risks to themselves, to the product, and to third parties. Users are strongly advised in their own interest, before making any final decision on the item, to consult the full range of information supplied in the Transfer Oil technical literature, catalogues and appendixes. To eliminate any element of doubt, the Transfer Oil sales department will obviously be at the customer's disposal to provide further information and respond to any request for clarification.

IMPORTANT NOTE FOR USERS

Hose assemblies require caution in use not only to provide long service life but also to guard against potentially dangerous failure. Serious injury, death and destruction of property can result from the rupture or blowing-apart of a hose assembly that is damaged, worn out, badly assembled or installed incorrectly. Users should follow good maintenance practices. Avoid expensive downtime by establishing a program of inspection, testing and replacement of hose assemblies before failure occurs; taking into account factors including: severity of application, frequency of equipment use, past performance of hose assemblies. Document your maintenance, inspections and testing. Only properly trained persons should inspect, test or service hose assemblies and this training should be updated regularly. Users should carefully observe the precautions listed below as well as following closely our recommendations for the selection of hose and couplings. In addition, care should be taken not to go below the minimum bend radius listed for each hose size and type. Maximum operating pressure and temperature should not exceed the pressures listed. Instruction for assembling fittings to different hoses should be followed carefully to ensure the safe performance of the complete assembly. By following the recommendations on hose assembly routing and installation, improved safety and longer service life of any hose installation will result. Gas and/or oil under pressure can be potentially dangerous! An explosive burst or stream of escaping gases or oils can cause damage to equipment as well as serious injury to persons nearby.

SALIENT INFORMATION

Highly pressurized gas and/or oil escaping from a small pinhole can be almost invisible and, yet, exert extreme force capable of penetrating the skin and other body tissues, causing possible severe injury. Hot gases / oils or chemicals can cause severe burns. Pressurized gases or oils, if released uncontrolled, can exert a tremendous explosive force. Some gas and/or oil are highly flammable.

PRECAUTIONS

Always position a shield between you and any pressurized lines when working next to them or shut the pressure off. Wear safety glasses. Do not use your hands to check for leaks. Do not touch a pressurized hose assembly with any part of your body, if fluid punctures the skin, even if no pain is felt, a serious emergency exists. Obtain medical assistance immediately. Failure to do so can result in loss of the injured body part or death. Stay out of hazardous areas while testing hose assemblies under pressure. Use proper safety protection. If an injury or reaction occurs, get medical attention right away. GOMAX hose and fitting (ZERO, INFINITY and QUADRA) are designed, engineered and tested to be used together in an assembly. The use of GOMAX fittings on other manufactures hose or the use of GOMAX hose with other manufactures fittings may result in the production of unreliable or unsafe assemblies. Hose (and hose assemblies) has a limited life dependent on service conditions to which it is applied. Subjecting hose (and hose assemblies) to conditions more severe than the recommended limits significantly reduce service life. Exposure to combinations of recommended limits (i.e. continuous use at maximum rated working pressure, maximum recommended operating temperature and minimum bend radius) will also reduce service life.

PRESSURE

After determining the system pressure for a system, hose selection must be made so that the recommended maximum operating pressure specified by a given hose, is equal or greater than the maximum system pressure. Continuous use at maximum temperatures together with maximum pressures should always be avoided. Continuous use at or near the maximum temperature rating will cause a deterioration of physical properties of the tube and cover of most hose. This deterioration will reduce the service life of the hose. Pressure surges which exceed the maximum working pressure (pressure relief valve setting) affect the service life of system components, including a hose assembly and therefore need to be taken into consideration. Hoses used for suction lines must be selected to ensure the hose will withstand the potential negative pressure of the system.

BURST PRESSURE

These are test values only and apply to hose assemblies that have not been used and have been assembled for less than 30 days.

HIGH PRESSURE GAS

High pressure gaseous systems especially over 15 bar or 250 psi are very hazardous and should be adequately protected from external shock and mechanical or chemical damage. They should also be suitably protected to prevent whiplash action in the event of failure. TRANSFER OIL Thermoplastic hose is not recommended for high pressure pure oxygen charging applications.

TEMPERATURE

Care must be taken to ensure that the operating temperature of the gas and/or oil being conveyed and ambient temperatures do not exceed the limitations of the hose. Special care must be taken when routing near hot manifolds or molten metal.

INSULATION

Where the fittings of a QUADRA capillary hose can possibly be subject to permanent condensation or icing (for example on a suction line or an evaporator), we recommend to include the hose fitting within the insulation, in order to avoid unnecessary corrosion over time.

Insulate the capillary hose up to 5 cm (2 inches) from the end of the ferrule with a rubber type insulation hose or insulation tape.

GAS AND OILS COMPATIBILITY

Hose selection must assure compatibility of the hose tube, cover, reinforcement, and fittings with the gas and/or oil used. Additional caution must be observed in hose selection for gaseous applications. Some fire resistant fluids require the same hose as petroleum oil. Some use a special hose.

PERMEATION

Permeation (that is, seepage through the hose) will occur from inside the hose to outside when hose is used with gases, liquid and gas fuels, solvents and other media, and refrigerants (including but not limited to such materials such as helium, fuel oil, natural gas or refrigerant gas). This permeation may result in high concentrations of vapours which are potentially flammable, explosive, or toxic, and in loss of gas and/or oil. Even though the gas and/or oil compatibility is acceptable, you must take into account the fact that permeation will occur and could be hazardous. Permeation of moisture from outside the hose to inside the hose will also occur. If this moisture permeation would have detrimental effects (particularly but not limited to refrigeration and air conditioning systems), incorporation of sufficient drying capacity in the system or other appropriate system safeguards should be selected and used.

ROUTING

Attention must be given to optimum routing to minimise inherent problems. Restrain, protect or guide hose with the use of clamps if necessary to minimise risk or damage due to excessive flexing, whipping or contact with other moving parts or corrosives. Determine hose lengths and configurations that will result in proper routing and protection from abrasion, snagging or kinking and provide leak resistant connections.

ENVIRONMENT

Care must be taken to ensure that the hose and fittings are either compatible with or protected from the environment to which they are exposed. Environmental conditions including but not limited to ultraviolet light, heat, ozone, moisture, water, salt water, chemicals, and air pollutants can cause degradation and premature failure and, therefore, must be considered.

REFRIGERANT GASES

Special care should be taken when working with refrigeration systems. Sudden escape of refrigerant gases can cause blindness if the escaping gases contact the eye and can cause freezing or other severe injuries if it contacts any other part of the body.

ATOMIC RADIATION

Atomic radiation affects all materials used in hose assemblies. Since the long-term effects may be unknown, do not expose hose assemblies to atomic radiation.

MECHANICAL LOADS

External forces can significantly reduce hose life. Mechanical loads which must be considered include excessive flexing, twist, kinking, tensile or side loads, bend radius, and vibration. Use of swivel type fittings or adaptors may be required to ensure no twist is put into the hose. Unusual applications may require special testing prior to hose selection.

EXTERNAL PRESSURE

In certain applications, such as in autoclaves or under water, the external environmental pressures may exceed the gas and/or oil pressure inside the hose. In these applications, consider the external pressures, and, if necessary, consult the manufacturers.

ABRASION

While a hose is designed with a reasonable level of abrasion resistance, care must be taken to protect the hose from excessive abrasion which can result in erosion, snagging, and cutting of the hose cover. Exposure of the reinforcement will significantly accelerate hose failure.

PROPER END FITTING

GOMAX hoses (QUADRA, INFINITY and ZERO) have been designed to be used exclusively with genuine GOMAX fittings, accessories and tools.

Using third party fittings, accessories or tools may cause malfunctioning of GOMAX hoses, with consequent risk of leakages of gas and/or oil, as well as damage to equipment and serious injury to persons nearby.

In the same way GOMAX fittings, accessories and tools are designed to be used exclusively with GOMAX hoses. Using GOMAX fittings, accessories and tools with third party hoses may cause malfunctioning, gas and/or oil leakages, as well as damage to equipment as well as serious injury to persons nearby.

HOSE-ASSEMBLY FABRICATION

Persons fabricating hose assemblies should be trained in the proper use of equipment and materials. The manufacturers' instructions must be followed. Properly assembled fittings are vital to the integrity of a hose assembly. Improperly assembled fittings can separate from the hose and may cause serious injury or property damage from whipping hose, or from fire or explosion of vapour expelled from the hose.

LENGTH

When establishing proper hose length, motion absorption, hose length changes due to pressure, as well as hose and machine tolerances must be considered.

SPECIFICATIONS AND STANDARDS

When selecting hose and fittings, government, industry and manufacturer's specifications and recommendations must be reviewed as applicable.

STATIC-ELECTRIC DISCHARGE

Gas and/or oil passing through hose can generate static electricity resulting in the possibility of static-electric discharge. This may create sparks that can puncture hose. If this potential exists, than adequate measures should be taken to insulate the product from potential earthing points that may contact the exterior surface of the hose.

MINIMUM BEND RADIUS

Installation of a hose at less than the minimum listed bend radius may significantly reduce the hose life. Particular attention must be given to avoid sharp bending at the hose/fitting juncture.

TWIST ANGLE AND ORIENTATION

Hose installations must be such that relative motion of machine components does not produce twisting.

SECUREMENT

In many applications, it may be necessary to restrain, protect, or guide the hose to protect it from damage by unnecessary flexing, pressure surges, a contact with other mechanical components. Care must be taken to ensure such restraints do not introduce additional stress or wear points.

PROPER CONNECTION OF PORTS

Proper physical installation of the hose requires a correctly installed port connection while ensuring that no twist or torque is transferred to the hose.

EXTERNAL DAMAGE

Proper installation is not complete without ensuring that tensile loads, side loads, kinking, flattening, potential abrasion, thread damage, or damage to sealing surfaces are corrected or eliminated.

UNINTENDED USES

Hose assemblies are primarily designed for the internal forces of conducted gas and/or oil. Do not pull hose or use it for purposes that may apply external forces for which the hose or fittings were not designed.

HOSE AND FITTING MAINTENANCE INSTRUCTIONS

Even with proper selection and installation, hose life may be significantly reduced without a continuing maintenance program. Frequency should be determined by the severity of the application and risk potential. A maintenance program must be established and followed to include the following as a minimum:

VISUAL INSPECTION HOSE/FITTING

Any of the following conditions require immediate shut down and replacement of the hose assembly: Damaged, cut or abraded cover (any reinforcement exposed). Hard, stiff, heat cracked, or charred hose. Cracked, damaged, or badly corroded fittings. Leaks at the fitting or in the hose. Kinked, crushed, flattened or twisted hose. Blistered, soft, degraded, or loose cover.

VISUAL INSPECTION ALL OTHER

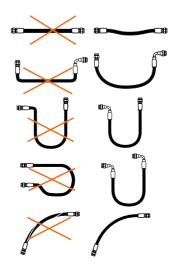
The following items must be tightened, repaired or replaced as required: Leaking port conditions. Clamp, guards, shields. System fluid level, fluid type and any air entrapment. Remove excess dirt build - up.

REPLACEMENT INTERVALS

Specific replacement intervals must be considered based on previous service life, government or industry recommendations, or when failures could result in unacceptable downtime, damage, or injury risk.

CORRECT ASSEMBLY INSTALLATION

Satisfactory performance and appearance depend upon proper hose installation. Excessive length destroys the trim appearance of an installation and adds unnecessarily to the cost of the equipment. Hose assemblies of insufficient length to permit adequate flexing, expansion or contraction will cause poor power transmission and shorten the life of the hose. The diagrams below offer suggestions for proper hose installations to obtain the maximum in performance and economy.



Since hose may change in length under the surge of high pressure, provide sufficient slack for expansion and contraction.

Hose should exit coupling in a straight position rather than side loaded. The minimum bend radius must not be exceeded to avoid kinking of hose and flow restriction.

Where the radius falls below the required minimum, an angle adapter should be used to avoid sharp bends in hose.

Avoid sharp twist or bend in hose by using proper angle adapters.

Hose is weakened when installed in twisted position. Also, pressure pulses in twisted hose tend to fatigue wire and loosen fitting connections. Design so that machine motion produces bending rather than torsion.

GENERAL TERMS OF SALE

General introduction

The following terms of sale will be applied to every contract concluded through a purchase order placed via the Internet, telefax, electronic mail and ordinary mail, and relating to the standard products listed in the site or in the Transfer Oil catalogues, at the appropriate page. Any different and specific terms and every order relating to personalised products may/must be the subject of a different, separate agreement. In the event of a contrast between these standard terms and any special term agreed to between the parties, the special term will take priority, but without prejudice to all the other general terms, as per the points below, wherever compatible. The general introduction forms an integral part of every purchase and sale contract concluded through the sending of the order form, whether by e-mail, by post or by telefax.

1. Preamble: Transfer Oil, hereafter also referred to as the Seller, sells the products listed and described in the "Products" page that can be found in official Transfer Oil web site or in one of the Transfer Oil catalogues, hereafter also referred to as the Products, which may be purchased under the terms as per the clauses below.

2. Conclusion of the contract. The purchase order on the Internet site must be compiled by the Purchaser according to the instructions in the appropriate "Orders" WEB page. The sending of the order form on the site, compiled as per the instructions, shall imply acceptance on the part of the purchaser of all the clauses outlined below. The sale and purchase contract, also in the event that the order is sent by the purchaser via telefax, e-mail or post, will in any case be considered as concluded and complete with the dispatch, on the part of Transfer Oil, of the due acceptance of the purchase order by telefax or electronic mail.

3. Cancellation and/or modification of orders. Penalty. Any cancellations, reductions and/or modifications of orders already accepted by Transfer Oil may be made within and not later than five days from the date of the order, by means of a written communication to be sent via fax or by registered letter with advice of receipt to the seller party. Any cancellation and/or modification notified after the above indicated period, or by other means different from those provided for in the previous paragraph shall imply a penalty of 10% of the price of the already ordered goods. The penalty referred to in the above paragraph will be invariably equal to 50% of the price should the object of the sale be personalised products according to the purchaser's wishes and requirements.

4. The Products. The Products that may be purchased, and the order of which implies – if accepted – total agreement with the general terms of sale, are those listed in the appropriate WEB page in the official Transfer Oil site, or in one of the Transfer Oil catalogues. The availability on stock of the above mentioned products is not guaranteed. In consideration of the particular applications of some products, the acceptance of the order can be subjected to a quantity equal to the economic batch of production in use at the moment of the order. In the event that the subject of the sale are personalised products according to the purchaser's wishes and requirements, having as a result different characteristics from standard products, these general terms of sale shall be equally applicable and binding, but without prejudice to any different, special condition that shall take priority should it be the subject of specific, separate agreement. Should the purchaser's offer or the seller's acceptance make reference to a specific sample, the product which is the subject of the relative sale, except in the event of a different written agreement, is binding with respect to the sample characteristics only within the limits of reasonable approximation.

5. Price and payment. The price shall be fixed according to the products chosen by the purchaser on the date of dispatch of the order and shall remain unchanged, except with reference to the provisions of the following clause, also if the delivery is deferred by agreement but nevertheless within six months from the date of the order. The customer has the right to the price relating to the products effectively collected with reference to that order for a period of six months. The seller has the right to revise the prices of the products on the basis of the price dynamics of raw materials, labour and packaging, but must notify the purchaser about new prices at least 30 days before their application, and in such cases, the purchaser has the right to withdrawal. Payment must categorically be made following the methods specified by Transfer Oil in the completed order form and according to the terms therein prescribed.

6. Express resolutory clause. In accordance and by the effects of art. 1456 of the civil code (c.c.), in the event of breach on the part of the purchaser of the obligations referred to in art. 5 (Price and payment), the seller shall have the right to cancel the contract/s already concluded, by means of a registered letter with advice of receipt, in which it declares to have made recourse to this clause, without prejudice, however, to any possible action for compensation for damages. Any change in the purchaser's balance sheet situation such as to endanger the correct fulfilment of the obligation of payment of the price, shall give the seller, in accordance with art. 1461 c.c., the right to suspend deliveries already agreed, and to cancel the contract by means of a simple written notice, without prejudice, however, to the payment of the amounts due for services already carried out. Equally, any incorrect or failed compliance with the obligations relating to the payment of the price shall give the seller the right to suspend

deliveries already agreed, also those not relating to the breach in question, in accordance with art. 1460 c.c. It should be understood, in particular, that:

7. Delivery. The sale is considered as Ex-Works, and as a result, the costs of transport are fully borne by the purchaser. Transfer Oil shall arrange to deliver the Products sold to the carrier indicated by the purchaser in the order form.

8. Cancellation. The seller may cancel the contract and not fulfil the obligation to deliver whenever, by reason of force majeure and in any case of unforeseen and extraordinary events, the execution of the delivery service becomes excessively onerous or in any case impossible.

9. Quality. Transfer Oil carries out a random check of its products on each production batch. Any technical modifications will be subject to acceptance by the purchaser for orders in progress.

10. Warranty, Transfer Oil guarantees the conformity of the products supplied to the characteristics express-Iv indicated in the relative WEB page and in its catalogues. The warranty for defects in the products is categorically limited only to manufacture defects attributable to the seller. The warranty has a limited duration of twelve months, starting from the date of delivery, and is dependent on the regular reporting of the defect by the purchaser in accordance with the following paragraphs, as well as on the express written request to the seller to take action under the warranty. As a consequence of the aforementioned request, the seller may, at its own choice and alternatively: a) supply ex-works free of charge to the purchaser, products of the same type and quantity as those found to be defective or non-conforming to what was agreed; b) declare the cancellation of the contract in writing, offering the return of the price against restitution of the supplied products. Except in the event of malice or gross negligence on the part of the seller, any possible compensation for damages to the purchaser may not in any case exceed the invoice price for the disputed products. The warranty here agreed to assimilates and replaces legal guarantees for defects and deformities, and excludes any other liability on the part of Transfer Oil in any way arising from the supplied products; specifically, the purchaser may not make other requests for compensation for damages, a reduction in the price or the cancellation of the contract. Once the duration of the warranty has elapsed, no claim may be made against the seller. The seller may not be held liable with respect to the purchaser for any loss of profit, non-use, loss of production, loss of contracts or any other indirect or consequential damage, but only for proven damages to persons or things, attributable to the sold products, in the event of its proven gross negligence and/or incompetence in their manufacture.

11. Claims. Claims relating to quantity, colour, or to quality faults and defects or to non-conformity that the purchaser may detect as soon as they come into possession of the goods, must be made by the purchaser in writing by means of a registered letter with advice of receipt, on penalty of forfeiture, not later than eight days from the moment in which the products arrive at their place of destination. Should the claim turn out to be unfounded, the purchaser shall be bound to reimburse the seller all costs borne by the latter for carrying out checks (any travel costs, expert opinions, etc.).

12. Interpretations. Any reference made to general terms, list prices, various attachments or to other material of the seller or of third parties, must be considered as referring to the terms and documents applied upon the conclusion of the contract.

13. Applicable law and competent court. These General terms of Sale, together with the Contract to which they refer, shall be regulated by Italian laws. The Court of Parma shall be the exclusive competent court for any dispute relating to, or deriving from, the Contract.



HEADQUARTERS

Transfer Oil S.p.A. Via Sacca 64 43052 - Colorno - Parma - Italy info@transferoil.com

BRANCHES

Transfer Oil Houston 537 Rankin rd. 77073 - Houston - Texas - USA info-us@transferoil.com

Transfer Oil Singapore

196 Pandan Loop 128384 - Singapore info@transferoil.com.sg



DISTRIBUTED BY

Transfer Oil Shanghai 9126 Hunan Road Pudong New District Shanghai -China info@transferoil.cn

www.gomax.com